







Final Report of the City of Vancouver Task Force on Atmospheric Change













External Advisory Committee... 44 photos

Walk the Talk Green Your...

Greenest City Vancouver... 24 photos

Greenest City Alfresco Potluck 40 photos

Greenest City Ideas Slam 60 photos

Greenest City Open House 48 photos

Greenest City Lunch and Learn 2 Part 3 -1.mp4 di Like ♀ From VenocurerCodia | Sugar 10, 2010 | 44 views Part 2 of Greenest City Lunch and Learn View comments, related videos, and more

ind Learn 2 Symme - Les

Greenest Cit

and Learn 2

88 views - 1 n

- Playlists - Flag

= Favorite

Share

## GREENEST CITY 2020 Working Groups





# GREENEST CITY ACTION PLAN

3 HIGH-LEVEL OBJECTIVES

10 GOAL AREAS

TARGET METRICS



## GREENEST CITY FRAMEWORK

ZERO CARBON	Green Buildings	Re		
	Green Transportation	lim.		
ZERO WASTE	Zero Waste	ate & vables	Green E	Lighter
HEALTHY ECOSYSTEMS	Access to Nature		con	Footprint
	Clean Water		omy	tprir
	Local Food			)t
	Clean Air			

3 high-level objectives

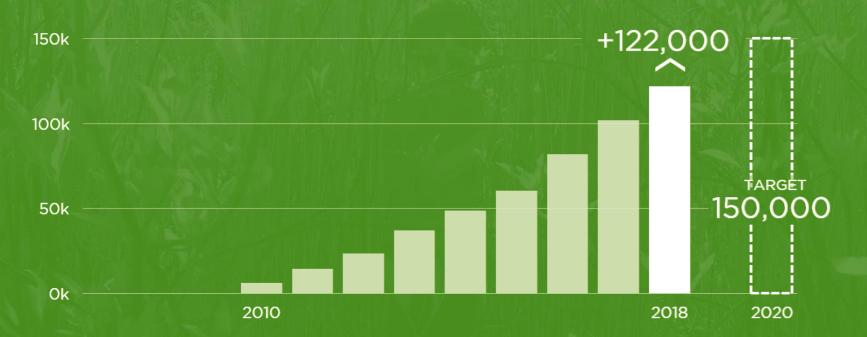
10 goal areas







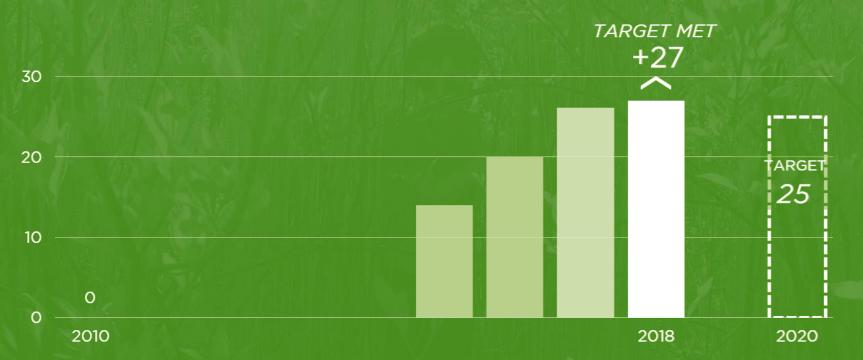
2018: 122,000 trees





#### Hectares of natural area restored or enhanced

### 2018: 27 hectares



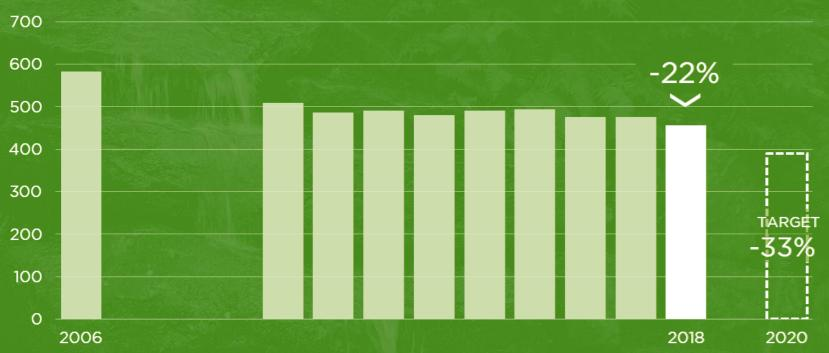






#### Water consumption per person

2018: 456 L/person/year





# ALTERNATE WATER SYSTEMS

New requirements for rainwater harvesting

### ONE WATER

Reinventing water management and watershed revival

#### LEAK BRIGADE TRIAL

Detecting leaks between publicprivate infrastructure



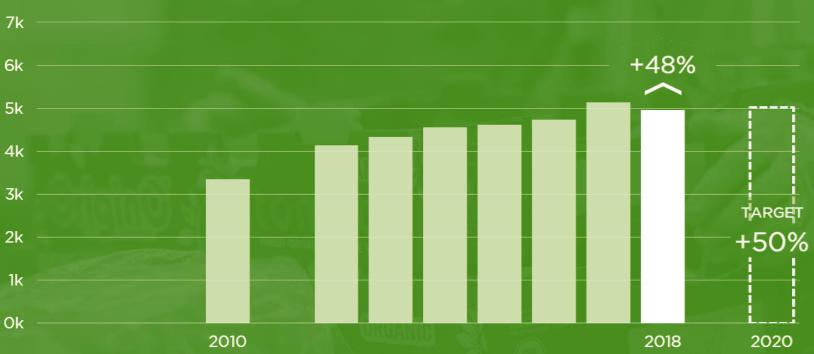






#### Neighbourhood food assets

2018: 4,960 food assets







communities and charities

social connections

weaknesses in emergencies







food assets

waste to landfill/ incinerator

+51% -32%

**SUCCESSES** 

building carbon pollution

ecological clean air footprint exceedances

-20%

**CHALLENGES** 





